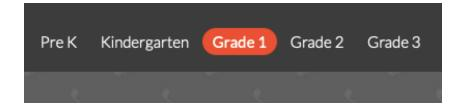
# 1st Grade Music

Lesson #1 for week: 3/30/20 Learn at home with

www.musicplayonline.com

Login with your student login: snow password: 2020



1. Dooby Doo

4. Snail Snail

Mountaintop Monster
 Little Red Wagon

5. Sam the Robot Man

7. The Grand Old Duke

8. Wheels on the Bus 9. Choo Choo Train

10. I Don't Know

6. The Music Time is Over

- 1. Select Grade 1
- 2. In the song list select#7 The Grand Old Duke of York
- 3. Find "movies" and select the "Kids Demo" movie. Click play and follow along with the class singing and doing the motions to "The Grand Old Duke of York".

What did you notice about the song?

Did the beat stay the same all the way through?

If not, how did it change?

4. Next, select "Interactive Other" under Interactive Activities.



### Lesson #1 Continued...

Tempo Intera

4/4 Meter

argo/Moderato/Allegro

5. In the "Tempo Interactive Menu" Click on #2, Largo/Allegro.

What does "Largo" mean? What about "Allegro"?

Largo is a word we use to describe a slow beat, and Allegro is a word we use to describe a faster beat.

- 6. Follow the directions by clicking the "?" on the top of the screen to complete #2 from the interactive menu.
  - a. Count the 4 beats or "clicks" before you begin to tap and say the ta, ti-ti and quarter rest rhythm patterns.
  - b. Be sure to match the beat!
  - c. If you need more information while working please click "Teaching Slides"

Don't forget the repeat sign! ©

GREAT JOB on today's music assignment!


# 1st Grade Music

## Lesson #2 for week: 3/30/20 Learn at home with

www.musicplayonline.com

Login with your student login: snow password: 2020

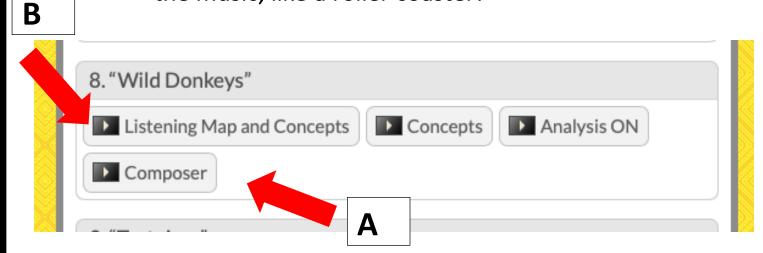
1. On the left side of the page click "Listening" (depending on your browser, this could also be at the very bottom of the screen).



- 2. In "Kit 1" scroll down to # 8

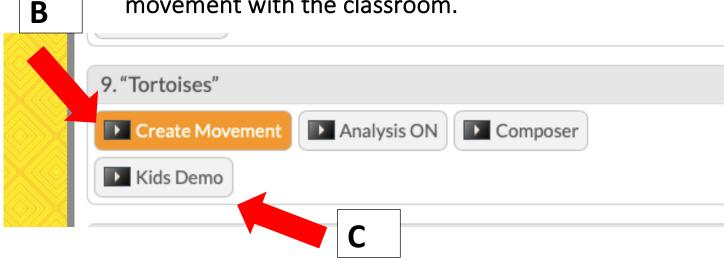
  "Wild Donkeys"

  Complete the videos in the following order:
  - A. Composer
  - B. Listening Maps and Concepts (Use your finger to see if you can follow the line to match the highs and lows in the music, like a roller coaster!



#### Lesson #1 Continued...

- What did you learn about Camille Saint-Saens?
- Was "Wild Donkeys" fast or slow?
- Would you describe it as Allegro or Largo?
- 3. Next, look at listening # 9, "Tortoises"
  - a. No need to click composer, "Tortoises" was also written by Camille Saint-Saens.
  - b. Click on "Create Movement" and follow the video
  - c. Next, click on "Kids Demo" and follow along with movement with the classroom.



## Wrap Up Questions:

- What piece of music did you enjoy most?
- Why was that your favorite?
- Which piece was "Largo"?
- Which piece was "Allegro"?
- If you could write music for an animal, what animal would you pick and what would it sound like?